e-ISSN: 2597-7423 p-ISSN: 2597-7431

# THE USE OF ARTIFICIAL INTELLIGENCE IN GOVERNANCE THROUGH ONLINE MEDIA EVALUATION

## Suswanta<sup>1</sup>, Linayati Lestari<sup>2</sup>, Wiyono<sup>3</sup>, Utami Nur<sup>4</sup>

<sup>1,3</sup> Departement of Government Affairs and Administration, Jusuf Kalla School Government, Universitas Muhammadiyah Yogyakarta, Yogyakarta, Indonesia

<sup>2</sup> Departement of Government Science, Universitas Riau Kepulauan, Batam, Indonesia

<sup>4</sup> Master of Public Administration, Mindanao State University - Iligan Institute of Technology. Iligan City, Philippines

Correspondent Author: yonopramudya5@gmail.com

Submitted: 06082023 Revision: 14092023 Accepted: 16102023

#### **ABSTRACT**

As a result of the high value of destructive perceptions of Indonesian government services and the high value of perceptions of corruption in Indonesia, the purpose of this study was to analyse artificial intelligence in Indonesian government governance with the last four-year edition, namely 2018-2022. The research data source reviewed 57 news stories from Indonesian online media. This research data analysis uses the Qualitative Data Software Analysis approach with the NVivo 12 Plus tool and the NCapture feature. The results of the data analysis show that artificial intelligence in Indonesia is seen from four aspects: accountability, transparency, the rule of law, and participation. The results showed that reform and bureaucratic reform from the accountability aspect had the highest percentage, namely 54.55%. Human development and culture from the aspect of participation has a percentage of 33.33%. Ministry of communication and informatics, from law supremacy, has a percentage of 53.85%, and the ministry of health, from the aspect of transparency, has a 21.74%. This study's findings represent that artificial intelligence systems have efficient and environmentally friendly selling points. However, this research sees that the artificial intelligence system is fundamental and has not been optimised by Indonesian government agencies' entire scope of work. Even so, it can be seen that the Indonesian government continues to strive for artificial intelligence in the scope of government work so that it is used continuously until people's satisfaction with the performance of the government system is achieved.

**Keywords:** Artificial intelligence; Governance; Accountability; Rule of law; Participation; Transparency.

#### **INTRODUCTION**

Media as an approach tool contributes to developing knowledge, understanding technical issues, and developing a critical attitude towards technology and data (Knaus, 2020). The increasing number of people's interactions on social media has changed the role of press freedom in a modern democratic system (Luna-Reyes, 2017). The availability of egovernment digital technology has answered current public problems (Filgueiras et al., 2019). A digital transformation approach outside the public sector will change citizens' expectations of the government's ability to provide timely and high-value digital services (Mergel et al., 2019). Due to advances in digital technologies such as artificial intelligence, big data analytics, cloud computing, and the Internet of Things (IoT) (Feroz et al., 2021). It is necessary, considering that environmental conditions make everything more accessible and





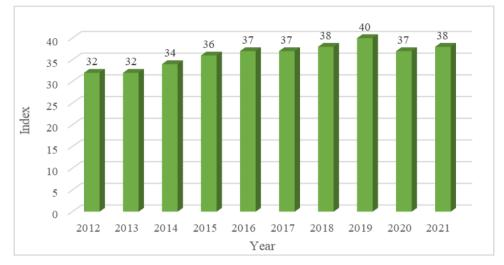
p-ISSN: 2597-7431

accurate (Guo & Xu, 2021). Government information is oxygen that is needed by civil technology (Rumbul, 2016). The government's vision is clear to win the trust of its citizens by increasing transparency through shared information and open data (Alexopoulos et al., 2021). Transparency is a viable strategy to increase media trust in the long run (Prochazka & Obermaier, 2021).

Media as an approach tool contributes to developing knowledge, understanding technical issues, and developing a critical attitude towards technology and data (Knaus, 2020). The increasing number of people's interactions on social media has changed the role of press freedom in a modern democratic system (Luna-Reyes, 2017). The availability of egovernment digital technology has answered current public problems (Filgueiras et al., 2019). A digital transformation approach outside the public sector will change citizens' expectations of the government's ability to provide timely and high-value digital services (Mergel et al., 2019). Due to advances in digital technologies such as artificial intelligence, big data analytics, cloud computing, and the Internet of Things (IoT) (Feroz et al., 2021). It is necessary, considering that environmental conditions make everything more accessible and accurate (Guo & Xu, 2021). Government information is oxygen that is needed by civil technology (Rumbul, 2016). The government's vision is clear to win the trust of its citizens by increasing transparency through shared information and open data (Alexopoulos et al., 2021). Transparency is a viable strategy to increase media trust in the long run (Prochazka & Obermaier, 2021).

The attractiveness of several countries, both developed and developing countries, in revolutionising governance through information technology has become vital to encourage and pursue intelligent city systems (Chang et al., 2021). Indeed, the spread of digital systems has facilitated all aspects, including building construction and implementing green space practices in several parts of the world (Chan et al., 2022). However, the need to develop cities that meet the needs of children cannot be overlooked, considering that the environment is an essential aspect of sustainable city goals (Rakhimova et al., 2022). Of course, initially, this requires severe innovation stimulation; this can be achieved through public procurement, leading to increased performance to improve organisational goals and policy making (Lenderink et al., 2022).

p-ISSN: 2597-7431



**Figure 1.** Indonesia's corruption perception index Source: Transparency International (2022)

The data visualisation in figure 1 above is obtained by searching the official website page https://www.transparency.org/. The authors obtained the results of the perception index data on Indonesian corruption based on 2012 to 2021. Furthermore, the visualisation of the image data above can explain that from 2012 to 2021, it tends to worsen because the level of negative perceptions of the Indonesian government from 2012 to 2019 has increased yearly. Good information from 2019 to 2020 is that there is a decrease in the number of negative public perceptions of a corrupt government; this decline has reached 37, although, in 2021, it will increase by 1 point; of course, this will be homework for the Indonesian government to transform and restore public confidence in the hope of a positive response to the government. From the explanation above, the research will visualise the perception index data on corruption in Indonesia and the pictures.

### Indonesia e-government index

Governance will produce a reliable and professional bureaucracy, be efficient and productive, and provide excellent service to the community. The performance of the local government apparatus affects the determination of governance, whereby implementing good, conducive, responsive and adaptive government apparatus performance is needed to produce the characteristics of governance (Ruspina, 2013). This study will present table data on the e-government index in Indonesia, which has been mapped into seven classifications, first e-government development index rank, second e-government development index value, third e-participation index rank, then e-participation index value, online service index value,

e-ISSN: 2597-7423 p-ISSN: 2597-7431

telecommunication, infrastructure index value, and the last is human capital index value. Complete details can be seen in table 1.

**Table 1.** E-Government index Indonesia

Indonesia		2018	2016	2014	2012	2010
E-Government development index rank		107	116	106	97	109
E-Participation index rank	57	92	114	110	66	86
Online service index value	0.68	0.56	0.36	0.36	0.49	0.244
Online service index value	2	9	2	2	7	4
Telecommunication infrastructure index	0.56	0.32	0.30	0.30	0.19	0.114
value	7	2	2	5	0.19	3
Human capital index value	0.73	0.68	0.69	0.67	0.79	0.854
	4	6	0.68	9	8	

Source: UN E-Government knowledgebase (2022)

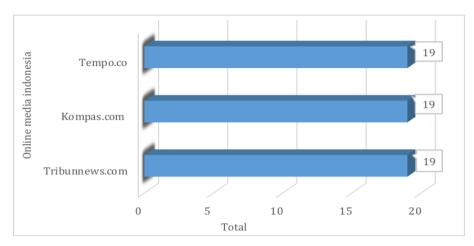
The table data above is the author's choice to assess the government's readiness to change globalisation which requires the central government and local governments to transform digital technology-based bureaucracy. The author obtained the table data above through a search on the official website page https://publicadministration.un.org/egovkb/en-us/Data-Center. The data is seen from 2010 to 2020; this e-government survey on digital government is presented every two years. Furthermore, the analysis in the table data presentation of the e-government index in Indonesia above can be explained that the previous year Indonesia experienced an increase in the development of e-government. This can be seen in the annual data presentation that Indonesia is ranked 88th in 2020 for the E-Government development index rank category. Changes in digital transformation both in the central and local governments to achieve a community that is defined as a super bright society. This can be fulfilled by having solid technological capabilities and talented human resources in their respective fields to carry out their profession digitally while providing better community services (Faruqi, 2019).

#### Indonesia online media

Indonesia has various types of online media; according to the official Kominfo website, there are 43 thousand of online media portals, but the number of online media verified by the press council does not exceed 100 online media portals. The names of the news media selected and shown in Figure 2 are the news media that have the most discussion

p-ISSN: 2597-7431

related to the topic of this research, the first is news media https://www.tempo.co/, the second source is the news media https://www.kompas.com/, and the third is the news media https://www.tribunnews.com/.



**Figure 2.** News Media Source: Processed by the author (2022)

Figure 2 above is online news chosen by the author and most discussed related to using artificial intelligence in realising governance in Indonesia. Relevance related to this research topic. Furthermore, the number of results from the three Indonesian online media above is 19 news articles discussing using AI in governance. Through reviewing the website www.similarweb.com in 2022, the author looks at Indonesian online media, which has the most visitors and sees online media rankings based on the source www.similarweb.com. Based on the www.similarweb.com assessment survey, as shown in table 2, three online media have the highest number of visitors and occupy the top rankings of other online media, including tempo.co, kompas.com, and tribunnews.com.

Table 2. Online media rank Indonesia

Visits -	Global Rank		Country Rank (	(ID)	Category rank	
	Domain	Rank	Domain	Rank	Domain	Rank
150.0 M	Kompas.com	350	Kompas.com	14	Kompas.Com	2
117.2 M	Tribunnews.com	422	Tribunnews.com	16	Tribunnews.com	3
20.6 M	Tempo.co	3.652	Detik.com	105	Detik.com	19

Source: www.similarweb.com/2022





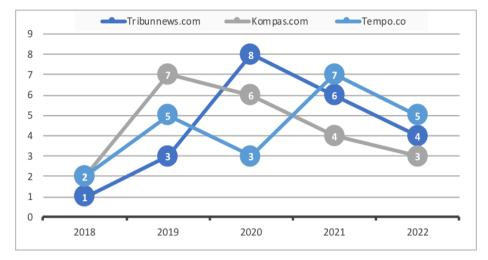
p-ISSN: 2597-7431

The visual tabulation of Indonesia's online media ranking in table 2 has three ranking categories: the most visitor category, the global ranking, the ranking in Indonesia, and the fourth category is a ranking based on the online media category. The three online media visualised in table 2 show that kompas.com had the most visitors at the end of 2022, namely 150.0 M, and was ranked 350th in the global rank category, ranked 14th in the Indonesian online media category, and ranked 2nd based on category assessment. The second highest number of visitors is tribunnews.com, which is 117.2 billion visitors. In the global category, tribunnews.com is ranked 422nd; in the online media category in Indonesia, tribunnews.com is ranked 16th, and based on the assessment of the online media category, tribunnews.com is ranked 3rd. Finally, in third place is online media tempo.co, which has the highest number of visitors. At the end of 2022, there were 20.6 M visitors. Based on the global ranking, it ranks 3,652. Still, in the ranking category based on online media in Indonesia, it ranks 105th and 19th based on an assessment of the online media category. According to the ranking of online media in table 2. media https://www.tempo.co/, online https://www.kompas.com/, and online media https://www.tribunnews.com/ was chosen because it has relevant data and discusses the research topic the most.

This research is essential because various complex dynamics have occurred in artificial intelligence-based governance in realising governance: increased threats and ethical violations associated with unregulated AI applications (AI Zadjali, 2020). AI provides status information for predictable actions (Binner, 2019). Transparency, governance, and data protection have not been designed to apply to governance (Binner, 2019). Strengthening bureaucratic reform towards the era of society 5.0 in Indonesia has encountered various obstacles related to the still dominant bureaucratic pathology, a culture of corruption, and the unpreparedness of the bureaucracy for the use of technology and information in the orientation of public services to the community (Yasa et al., 2021). Online media tends toward several political parties in Indonesia, including the tendency of political parties toward their presidential candidates (Wiyono, et al, 2023).



p-ISSN: 2597-7431

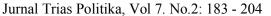


**Figure 3.** Online Media Data by Year Source: Processed by the author (2022)

Figure 3 represents the most news documents related to artificial intelligence in realising governance in 2021, with seven news documents from online media tempo.co. In 2018 and 2019, researchers found two news documents from the online media tempo.co. In 2020, 3 news documents were found; in 2022, they were new news documents; researchers found four news documents that discussed this study. Kompas.com online media had the highest number of news documents in 2020, with 6. Where as in 2018, 2 news documents were found; in 2019, 4 were found; in 2021, 4 were found; and in 2022, 3 were found. The online media tribunnews.com had the highest number of news documents in 2021, with six. Whereas in 2018, 1 news document was found; in 2019, 3 news documents were found; in 2020, 5 news documents were found; and in 2022, 4 news documents were found.

Law No. 25/2009 concerning Public Services contains information technology to facilitate the public accessing information and interacting with electronic service systems. Thus, it is interesting to analyse in more depth so that artificial intelligence-based governance in realising governance can significantly change the government's success in implementing artificial intelligence in all aspects of government performance. This research projects the role of governance in using artificial intelligence systems. Following some of the problems above, this research uses a qualitative approach with news NCapture in 3 credible online media in Indonesia and data analysis using the NVivo 12 plus feature so that it can be visualised and solve the results found (Jackson & Bazeley, 2019) & (Edwards-Jones, 2014).

New technologies such as artificial intelligence (AI), the Internet of Things (IoT), and blockchain have changed the way the public sector delivers community services (McQuiston



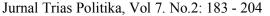


e-ISSN: 2597-7423 p-ISSN: 2597-7431

& Manoharan, 2021). Advances in digital technology, such as artificial intelligence, big data analytics, cloud computing, and the Internet of Things (IoT) (Feroz, Zo & Chiravuri, 2021). Today's society is so driven by technology that algorithms will take over functions not only in the private sector but also within public authorities, at the risk of turning the general system of the rule of law into an algorithmic rule (Suksi, 2021). Information Technology is essential in improving business processes in companies and government. Getting the best technology is fast becoming as important as understanding and developing an organisation's business plan (Chakir et al., 2020).

Governments and international organisations are promoting information and communication technology (ICT) to increase the co-production of public services (Clifton et al., 2020). Because public service broadcasting has played an essential role in providing news and information in many countries (Sehl, 2020). Increased participation in social networking sites is changing the nature of social relations and political and public dialogue (Bolívar, 2017). Public services cannot be stopped temporarily but must be carried out online using available digital technology (Agostino et al., 2020). New public services pose a significant challenge to democracy. One is that the new public service is simultaneously more heterogeneous and loosely bound to public service traditions (Perry, 2007). Public service is increasingly influential in public administration and management theory (Osborne et al., 2021). The new public service describes a set of norms and practices emphasising democracy and citizenship as the basis for public administration theory and practice (Denhardt & Denhardt, 2015).

Global trends show that the media directly influences society (Tyali, 2017). Dissemination of information through online media campaigns and social media can quickly change a person's character (Lehrner, 2021). The role of the media at this time is crucial because it is the first and most important information about an event (Oehmer, 2017). So, the role of online media is increasingly important as one factor that can positively affect community participation (Ike Atikah Ratnamulyani & Maksudi, 2018). In setting up a democratic system, the media has a significant role as a medium of information about government agendas and government policy products, both in print, electronic and internet media (Kashyap & Jonjua, 2020). Of course, every technological advance will change ideas, experiences, and feedback about products and services through online or social media sites (Zainol et al., 2021).





p-ISSN: 2597-7431

Public sector organisations increasingly leverage service design expertise to improve public services and organisations (Park-Lee, 2020). Evaluative evidence suggests that public service providers tend to offer a slightly higher quality of service (Brogaard & Helby Petersen, 2021). Access to public services is an essential determinant of economic opportunity and well-being (Fredriksson, 2017). Public services, such as education and health care, are basic forms of economic activity whose performance attracts the wider community's interest, and their valuation raises interesting issues (Mayston, 2015). Public services are an essential dimension of community quality because they create contextual conditions for people to improve their quality of life (Petrescu & Mihalache, 2020). As public services become digital and online, the need to design digital public services closer to citizens' expectations and provide ways to enhance their participation and engagement increases (De Classe et al., 2021).

#### **RESEARCH METHODS**

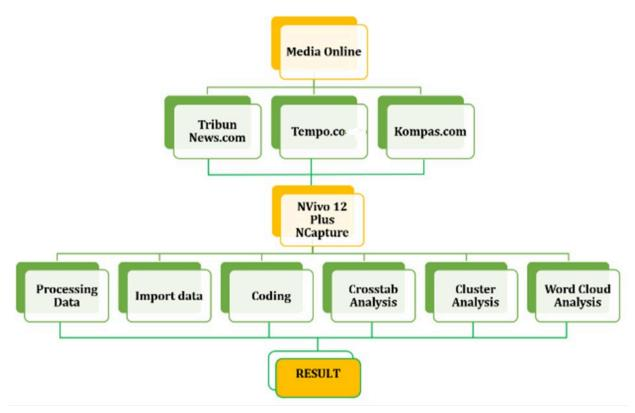
This research uses qualitative methods with literature studies (Aspers & Corte, 2019). Qualitative research prioritises exploring, discovering, reading, explaining, and conveying explicit and real meanings or data symbols from the data collected. Because the purpose of qualitative research is to develop the concept of sensitivity to the problems encountered (Vinet & Zhedanov, 2011), the data in this study were collected using the literature review technique, which is a method of collecting research information from various books and journals that are relevant to the focus of research studies (Farida, 2019) and using the NCapture feature for the research data mining process, NCapture can assist the NVivo 12 plus analysis tool for can read the text and content of qualitative data (Brandão, 2015). The data analysis technique for this study used qualitative data analysis software (QDAS) with the NVivo 12 plus analysis tool. This strategy is used to interpret the data methodically, factually, accurately and consistently according to the facts. In addition, this research data also comes from Scopus and Google Scholar article documents imported from Mendeley or Endnote into NVivo 12 plus.

#### **Data collection**

This research data analysis projection uses NVivo 12 Plus with the NCapture feature tool. The NCapture function is for mining data from website engines that contain news narratives, scientific articles and collections of opinions or those on websites, online media, social media and other website content (Khadafi et al., 2022). NCapture, the primary tool that

e-ISSN: 2597-7423 p-ISSN: 2597-7431

has an important role in this research, is mainly used to mine data in Indonesian online media such as tribunnews.com, tempo.co, and kompas.com. Then, when the data has been obtained, the next step is to import the data into NVivo 12 Plus, then the coding step, and the last step is the projection analysis of the coding data findings, which can be in the form of graphic projections, tabulation diagram projections, cloud words. The word cloud is used to view narrative data in the form of words or phrases that often appear or are frequently discussed in the narrative data and have gone through the coding stage.



**Figure 4.** Process of data collection and processing Source: Processed by the author (2022)

Public policy products that are easily accessible and easy to obtain information have accurate, factual and timely information, meaning that the government has made efforts to increase transparency. Because of the availability of public policy information, the community has a role in overseeing the course of public policy products, and the community has a role in preventing indications of fraud and manipulation that benefit one of the regulators. In addition, by means of evaluation, audit, and accountability through the distribution of power from various government agencies, it minimises the overlapping of powers while simultaneously creating a conducive situation (Solihin, 2000).

p-ISSN: 2597-7431

## **DISCUSSION**

This study projects the results of data analysis from NVivo 12 Plus. Projected data analysis from NVivo 12 Plus can answer this research problem related to transparency, participation, the rule of law, and accountability. Secondary data was presented in this discussion through online media sources tribunnews.com, tempo.com, and kompas.com.

## The dominant topic

Word Frequency query on NVivo 12 plus software as an analytical tool that can read text and content of qualitative data (Brandão, 2015). The classification results with the framework according to (Solihin, 2000). NVivo 12 plus will exploit words that often appear based on Weighted percentage (%); details can be seen in figure 5 below.



**Figure 5.** Dominant topics in research Source: Processed by the author (2022)

Visualisation of word frequency query on NVivo 12 plus software shows manual coding results. Sources of data on visualisation of word frequency in images through online media tribunnews.com, tempo. com, and kompas.com with 19 news stories related to the research topic. The author identifies findings related to the research topic that transparency, accountability, participation, and the rule of law in government have powerful relevance and influence in using artificial intelligence to realise governance. From the results of data analysis from 57 news stories, the dominant themes related to research topics are technology,

e-ISSN: 2597-7423 p-ISSN: 2597-7431

intelligence, artificial, Indonesia, government, industry, systems, society, covid, health, and bureaucracy. The interpretation of Figure 5 is that public services lie in institutions more tied to service processes than depending on available technology (Filgueiras et al., 2019). The use of technology is also disrupting the performance of institutions where big data, blockchain technology, and artificial intelligence technology can be transferred to automation systems such as decision-making and policies that were initially driven by big data (Alexopoulos et al., 2021). In addition, based on information on the characteristics of artificial intelligence on data governance, such as privacy regulations, can be approved (Winter & Davidson, 2019). Another consequence of using artificial intelligence technology is minimising and fighting corruption cases among public officials (Matheus et al., 2021).

## Categorisation of governance aspects

Based on 57 news from the online media tribun.com, tempo.co, and kompas.com, there are four highest clusters on this research topic. Of the 4 clusters, the author also presents the four highest metadata related to the research topic. The visualisation of the categorisation of aspects of governance can be seen in the picture above. The automation of cluster division with the NVivo 12 plus analysis tool makes it easy to assess each of the most dominant themes based on weighted percentage (%) coding, as shown in Table 3 below.

**Table 3.** E-Government index Indonesia

Code A	Code B	Jaccard's coefficient
Governance	Accountability	0.301282
Governance	Rule of law	0.289786
Governance	Transparency	0.26204
Governance	Participation	0.170929

Source: Processed by the author with NVivo 12 Plus (2022)

Table 3 above have shown differences in cluster density in each aspect of governance. It can be analysed that accountability has dominated the three aspects of governance, as evidenced by the high value of jaccard's coefficient of 0.301282. The second aspect of the rule of law also seems to dominate the aspect of governance with the value of jaccard's coefficient of 0.289786. The third order is shown in table 3, where transparency has a value of 0.26204. Then it is seen that participation ranks fourth, with a value of 0.170929. The government's success is undoubtedly measured from various internal and external aspects;

p-ISSN: 2597-7431

this study looks at the success of governance from four aspects of using artificial intelligence, including accountability, participation, the rule of law, and transparency. Based on online media data sources that have gone through the coding stage of the NVivo 12 plus device analysis tool, metadata has been obtained in this study. The metadata in table 4 below is the percentage of the central government with four aspects of the success of governance. Full details can be seen below.

**Table 4.** Coding value governance

Central Government	Accountability	Participation	Rule of law	Transparency	Total
Ministry of Health	34.78%	17.39%	26.09%	21.74%	100%
Ministry of communication and informatics	30.77%	7.69%	53.85%	7.69%	100%
Coordinating ministry for economic affairs	0%	0%	100%	0%	100%
Ministry of administrative reform and bureaucratic reform	54.55%	0%	27.27%	18.18%	100%
Ministry, education, culture, research, and technology	27.03%	18.92%	35.14%	18.92%	100%
Coordinating ministry for human development and culture	50%	33.33%	16.67%	0%	100%

Source: Processed by the author with NVivo 12 Plus (2022)

Table 4 above shows the metadata percentage of 4 aspects of governance's success using artificial intelligence. The metadata in table 4 above is the automation of the percentage value generated by the NVivo 12 plus device analysis tool. Table 4 above shows that the central government with the highest percentage of accountability is reform and bureaucracy, with a percentage value of 54.55%. From the aspect of participation, it can be seen that the highest percentage value is human development and culture, with 33.33%. From the aspect of the rule of law, it can be seen that the one with the highest percentage score is the ministry of communication and informatics, with a percentage value of 53.85%. Furthermore, from the aspect of transparency, which has the highest percentage value, the ministry of health with a percentage of 21.74%. Each of the four aspects above has the highest percentage value. The coding value of 0% on the aspects of accountability, participation and transparency from the coordinating ministry for the economy, the ministry of administrative reform and bureaucratic reform, and the coordinating ministry for human development and culture are





e-ISSN: 2597-7423 p-ISSN: 2597-7431

interpreted as not having specific information, not yet accurate, factual and transparent. Citizens' requests to access administrative documents through their website should have been summarised and collected on the online website (Mabillard & Pasquier, 2016). From an open government that is not evenly distributed, citizens' demands certainly reap support and rejection of open government (Fox et al., 2011).

Open government is an essential strategy in terms of administrative reform. In addition, open government information provides guidance and examines every individual dimension of government (Gil-Garcia et al., 2020). Actions "moral and ethical" in the zone of government agencies are expected to be able to restore public trust and create conditions for a social environment that rejects, even opposes, and punishes acts of corruption (Wiyono et al., 2023). Civil society has a vital role in the availability of new technology applications because this technology can facilitate many interactions between regulators and the public (Criado et al., 2018). Even though, in the end, the regulator has the risk of terminating relations with the community (Cingolani, 2021). But the government is trying to achieve a vision where the open, transparent and accountable government is the main transformation agenda in all dimensions of government (Janssen et al., 2017).

Deficiencies or weaknesses in the legal system will significantly affect the performance of the government as a whole. Indeed, governance will not run smoothly over a weak legal system; therefore, strengthening the legal system or legal reform is necessary for realising good governance (Ilham Arisaputra, 2013). This development also proves that government management is insufficient to ensure that the management process runs efficiently (Prasetyo, 2016). The pace of technological development is part of creating innovation; in the process, good governance based on artificial intelligence machines in Indonesia has not been fully adopted in all Indonesian local government work units. Because the AI platform that was prepared towards the era of society has not been fully empowered (Sugiono, 2020). Public services carried out by the government are based on information disclosure because information disclosure is the key to realising good governance. This is because the main principle of good governance is public services based on information disclosure (Susila Wibawa, 2019). AI technology, Big data analytics, and the Internet of Things are the central points that enable technology to help human life. This technological adaptation will make content marketing activities more effective because they can target more appropriate segments (Köse et al., 2016).





p-ISSN: 2597-7431

This vision is, of course, influenced by the government's performance which continues to carry out socialisation efforts along with training, the use of website-based networks, and the availability of command centre facilities (Baharuddin, 2020). The relationship between the internet and technology has changed how humans interact in economic and social interactions and political interactions (Kusuma, 2010). However, excessive internet use indicates a decrease in psychological well-being in individuals who are less dominant in social skills (Nugraini & Ramdhani, 2017). The low productivity of government civil servants is due to the apparatus's relatively lower level of education, in addition to the limited information and data it has. This indicates that the position of the government's civil apparatus needs to be more empowered. A correct and deep understanding of the strategic environment that surrounds the organisation needs to be built. Efforts to broaden civil servants' horizons and individual capacities are very much needed in the 5.0era (Lestari, 2015).

### **CONCLUSION**

The conclusion of this study shows that the focus of reform and bureaucratic reform is on the aspect of accountability, with the highest percentage of 54.55%. The focus on human development and culture, namely the participation aspect, is seen with a percentage of 33.33%. The ministry of communication and informatics seems to focus on legal supremacy with a percentage of 53.85%. Finally, the focus of the ministry of health can be seen on the aspect of transparency, with a percentage of 21.74%. The pace of technological change in AI-based good governance processes results in the government being required to provide efficient and effective public services. Hence, various technology development processes in the stages of transparent, trusted and accountable government management are the main driving factors in developing digital-based services. Like right now. The availability of digital technology is expected to answer current public problems.

Ministry of communication and informatics, ministry of health, human development and culture, and finally, reform and bureaucratic reform are information machines using AI. The use of AI is a new idea in the use of technology. Because using a digital transformation approach outside the public sector will easily change people's expectations of the government's ability to provide timely and high-value digital services. The current conditions required are a policy environment and innovation to improve operational performance in government management in public services through digital transformation more easily.

e-ISSN: 2597-7423 p-ISSN: 2597-7431

Artificial Intelligence is an innovation utilised in good governance's success. The use of AI in the success of good governance in Indonesia is seen from four aspects; the first is accountability, the second aspect is transparency, rule of law, and participation. These four aspects aim to provide institutional changes and new modalities in providing public services to citizens and companies in promoting public policies and services. The intensive development of AI technology dramatically affects the life of society and the state. AI technology is currently affecting many sectors expected to provide good governance. These four aspects are essential in supporting the success of good governance in using AI. This study's findings represent that artificial intelligence systems have efficient and environmentally friendly selling points. However, this research sees that the artificial intelligence system is fundamental and has not yet been optimised by the overall scope of work of the governance of Indonesian government agencies. Even so, it can be seen that the Indonesian government continues to strive for artificial intelligence in the scope of government work so that it is used continuously until people's satisfaction with the performance of the government system is achieved.

#### REFERENCE

- Agostino, D., Arnaboldi, M., & Lema, M. D. (2020). New development: COVID-19 as an accelerator of digital transformation in public service delivery. *Public Money and Management*, 1–4. https://doi.org/10.1080/09540962.2020.1764206
- Al Zadjali, H. (2020). Building the right AI governance model in Oman. In C. Y., C. M.A., & S. D. (Eds.), *ACM International Conference Proceeding Series* (pp. 116–119). Association for Computing Machinery. https://doi.org/10.1145/3428502.3428516
- Alexopoulos, C., Charalabidis, Y., Loutsaris, M. A., & Lachana, Z. (2021). How Blockchain Technology Changes Government: A Systematic Analysis of Applications. *International Journal of Public Administration in the Digital Age*, 8(1). https://doi.org/10.4018/IJPADA.20210101.oa10
- Aspers, P., & Corte, U. (2019). What is Qualitative in Qualitative Research. *Qualitative Sociology*, 42(2), 139–160. https://doi.org/10.1007/s11133-019-9413-7
- Baharuddin, T. (2020). Keterbukaan Informasi Publik: Studi Pada Keberhasilan Pemerintah Daerah Kabupaten Luwu Utara 2019. *Journal of Governance and Local Politics*, *2*(2), 151–163. https://doi.org/10.47650/jglp.v2i2.133
- Binner, H. (2019). Success through certified ita-mes implementation. *Fabriksoftware*, 24(3), 49–52. https://www.scopus.com/inward/record.uri?eid=2-s2.0-85093955350&partnerID=40&md5=68937e42dfddfe5cbd74c90d309dd664

p-ISSN: 2597-7431

- Bolívar, M. P. R. (2017). Governance Models for the Delivery of Public Services Through the Web 2.0 Technologies: A Political View in Large Spanish Municipalities. *Social Science Computer Review*, 35(2), 203–225. https://doi.org/10.1177/0894439315609919
- Brandão, C. (2015). P. Bazeley and K. Jackson, Qualitative Data Analysis with NVivo (2nd ed.). *Qualitative Research in Psychology*, 12(4), 492–494. https://doi.org/10.1080/14780887.2014.992750
- Brogaard, L., & Helby Petersen, O. (2021). Privatization of Public Services: A Systematic Review of Quality Differences between Public and Private Daycare Providers.

  \*\*International Journal of Public Administration\*\*. https://doi.org/10.1080/01900692.2021.1909619
- Chakir, A., Chergui, M., & Andry, J. F. (2020). A Smart Updater IT Governance Platform Based on Artificial Intelligence. *Advances in Science, Technology and Engineering Systems*, 5(5), 47–53. https://doi.org/10.25046/aj050507
- Chan, D. W. M., Olawumi, T. O., Saka, A. B., & Ekundayo, D. (2022). Comparative analysis of the barriers to smart sustainable practices adoption in the construction industry between Hong Kong and Nigeria. *International Journal of Construction Management*, 0(0), 1–11. https://doi.org/10.1080/15623599.2022.2108973
- Chang, I. C. C., Jou, S. C., & Chung, M. K. (2021). Provincialising smart urbanism in Taipei: The smart city as a strategy for urban regime transition. *Urban Studies*, 58(3), 559–580. https://doi.org/10.1177/0042098020947908
- Cingolani, L. (2021). The survival of open government platforms: Empirical insights from a global sample. *Government Information Quarterly*, 38(1). https://doi.org/10.1016/j.giq.2020.101522
- Clifton, J., Fuentes, D. D., & García, G. L. (2020). ICT-enabled co-production of public services: Barriers and enablers. A systematic review. *Information Polity*, 25(1), 25–48. https://doi.org/10.3233/IP-190122
- Criado, J. I., Ruvalcaba-Gómez, E. A., & Valenzuela-Mendoza, R. (2018). Revisiting the open government phenomenon. A meta-analysis of the international literature. *EJournal of EDemocracy and Open Government*, 10(1), 50–81. https://doi.org/10.29379/jedem.v10i1.454
- De Classe, T. M., De Araujo, R. M., Xexéo, G. B., & Siqueira, S. W. M. (2021). Public Processes Are Open for Play. *Digital Government: Research and Practice*, *2*(4). https://doi.org/10.1145/3474879
- Denhardt, J. V, & Denhardt, R. B. (2015). The New Public Service Revisited. *Public Administration Review*, 75(5), 664–672. https://doi.org/10.1111/puar.12347
- Edwards-Jones, A. (2014). Qualitative data analysis with NVIVO. *Journal of Education for Teaching*, 40(2), 193–195. https://doi.org/10.1080/02607476.2013.866724

p-ISSN: 2597-7431

- Farida, A. (2019). Studi Pustaka tentang Perkembangan Teknologi dan Peningkatan Kepatuhan Pajak: Apakah Berbanding Lurus? *Moneter Jurnal Akuntansi Dan Keuangan*, 6(2), 135–140. https://doi.org/10.31294/moneter.v6i2.6183
- Faruqi, U. Al. (2019). Survey Paper: Future Service in Industry 5.0. *Jurnal Sistem Cerdas*, 02(01), 67–79.
- Feroz, A. K., Zo, H., & Chiravuri, A. (2021). Digital transformation and environmental sustainability: A review and research agenda. *Sustainability (Switzerland)*, 13(3), 1–20. https://doi.org/10.3390/su13031530
- Filgueiras, F., Flávio, C., & Palotti, P. (2019). Digital Transformation and Public Service Delivery in Brazil. *Latin American Policy*, 10(2), 195–219. https://doi.org/10.1111/lamp.12169
- Fox, J., Haight, L., & Palmer-Rubin, B. (2011). Delivering transparency: To what degree does the Mexican government respond to public information requests? *Gestion y Politica Publica*, 20(1), 3–61. https://www.scopus.com/inward/record.uri?eid=2-s2.0-82455246611&partnerID=40&md5=840f8ec481248e911f69d3e3005220b4
- Fredriksson, A. (2017). Location-allocation of public services Citizen access, transparency and measurement. A method and evidence from Brazil and Sweden. *Socio-Economic Planning Sciences*, *59*, 1–12. https://doi.org/10.1016/j.seps.2016.09.008
- Gil-Garcia, J. R., Gasco-Hernandez, M., & Pardo, T. A. (2020). Beyond Transparency, Participation, and Collaboration? A Reflection on the Dimensions of Open Government. *Public Performance and Management Review*, 43(3), 483–502. https://doi.org/10.1080/15309576.2020.1734726
- Guo, L., & Xu, L. (2021). The effects of digital transformation on firm performance: evidence from China's manufacturing sector. *Sustainability (Switzerland)*, *13*(22). https://doi.org/10.3390/su132212844
- Ike Atikah Ratnamulyani, & Maksudi, B. I. (2018). The role of social media in the improvement of selected participation of students based on students in bogor regency. *Jurnal Ilmu-Ilmu Sosial Dan Humaniora*, 20(2), 154–161.
- Ilham Arisaputra, M. (2013). Penerapan Prinsip-Prinsip Good Governance Dalam Penyelenggaraan Reforma Agraria Di Indonesia. *Yuridika*, 28(2), 188–216. https://doi.org/10.20473/ydk.y28i2.1881
- Jackson, K., & Bazeley, P. (2019). Qualitative data analysis with NVivo. Sage.
- Janssen, M., Matheus, R., Longo, J., & Weerakkody, V. (2017). Transparency-by-design as a foundation for open government. *Transforming Government: People, Process and Policy*, 11(1), 2–8. https://doi.org/10.1108/TG-02-2017-0015
- Kashyap, A., & Jonjua, M. (2020). Social media-a new digital power to influence voters.

  Jurnal Trias Politika (JTP) is licensed under a Lisensi Creative Commons Atribusi 4.0 Internasional 200

e-ISSN: 2597-7423 p-ISSN: 2597-7431

International Journal of Scientific and Technology Research, 9(4), 693–699. https://www.scopus.com/inward/record.uri?eid=2-s2.0-85083745033&partnerID=40&md5=4f63edac82a81b58bbb8e4f50f8e8b55

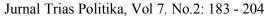
- Khadafi, R., Nurmandi, A., Qodir, Z., & Misran. (2022). Hashtag as a new weapon to resist the COVID-19 vaccination policy: a qualitative study of the anti-vaccine movement in Brazil, USA, and Indonesia. *Human Vaccines and Immunotherapeutics*, 18(1). https://doi.org/10.1080/21645515.2022.2042135
- Knaus, T. (2020). Technology criticism and data literacy: The case for an augmented understanding of media literacy. *Journal of Media Literacy Education*, *12*(3), 6–16. https://doi.org/10.23860/JMLE-2020-12-3-2
- Köse, U., Sert, S., Kose, U., & Sert, S. (2016). Intelligent Content Marketing with Artificial Intelligence Related papers Improving cont ent market ing processes with the approaches by artificial intelligence Ut ku Köse A Soft ware Syst em for Intelligent Mathematical Optimization of Content.
- Kusuma, R. S. (2010). Penggunaan Internet Oleh Dosen Berdasar Gender. *Komuniti*, *VIII*(1), 53–63.
- Lehrner, S. (2021). Negative campaigning on social media sites: A quantitative analysis of the 2019 austrian national council election campaign. *Journal of Liberty and International Affairs*, 7(1), 11–26. https://doi.org/10.47305/JLIA21170011L
- Lenderink, B., Boes, J., Halman, J. I. M., Voordijk, H., & Dorée, A. G. (2022). The development of a typology and guideline for selecting innovation-encouraging procurement strategies in civil engineering. *Innovation: The European Journal of Social Science Research*, 1–35. https://doi.org/10.1080/13511610.2022.2094898
- Lestari, L. (2015). Hubungan Fungsi dan Tata Kerja Dewan Perwakilan Rakyat Daerah dengan Bupati menurut Undang undang Nomor 32 Tahun 2004. *Jurnal Dimensi*, 1–14. https://scholar.google.com/citations?user=GRvsP6cAAAAJ&hl=id&oi=ao
- Luna-Reyes, L. F. (2017). Opportunities and challenges for digital governance in a world of digital participation. *Information Polity*, 22(2–3), 197–205. https://doi.org/10.3233/IP-170408
- Mabillard, V., & Pasquier, M. (2016). Transparency and trust in government (2007 2014): A comparative study. *NISPAcee Journal of Public Administration and Policy*, *9*(2), 69–92. https://doi.org/10.1515/nispa-2016-0015
- Matheus, R., Janssen, M., & Janowski, T. (2021). Design principles for creating digital transparency in government. *Government Information Quarterly*, 38(1). https://doi.org/10.1016/j.giq.2020.101550
- Mayston, D. J. (2015). Analysing the effectiveness of public service producers with endogenous resourcing. *Journal of Productivity Analysis*, 44(1), 115–126. https://doi.org/10.1007/s11123-014-0428-5

e-ISSN: 2597-7423 p-ISSN: 2597-7431

- McQuiston, J., & Manoharan, A. P. (2021). E-Government and information technology coursework in public administration programs in Asia. *Teaching Public Administration*, 39(2), 210–226. https://doi.org/10.1177/0144739420978249
- Mergel, I., Edelmann, N., & Haug, N. (2019). Defining digital transformation: Results from expert interviews. *Government Information Quarterly*, *36*(4). https://doi.org/10.1016/j.giq.2019.06.002
- Nugraini, I., & Ramdhani, N. (2017). Keterampilan Sosial Menjaga Kesejahteraan Psikologis Pengguna Internet. *Jurnal Psikologi*, 43(3), 183. https://doi.org/10.22146/jpsi.22139
- Oehmer, F. (2017). It's the communication that matters, too! Determinants of interest groups' media exposure in German newspapers. *Interest Groups and Advocacy*, 6(2), 179–194. https://doi.org/10.1057/s41309-017-0027-8
- Osborne, S. P., Powell, M., Cui, T., & Strokosch, K. (2021). New development: 'Appreciate—Engage–Facilitate'—The role of public managers in value creation in public service ecosystems. *Public Money and Management*, 41(8), 668–671. https://doi.org/10.1080/09540962.2021.1916189
- Park-Lee, S. (2020). Contexts of briefing for service design procurements in the Finnish public sector. *Design Studies*, 69. https://doi.org/10.1016/j.destud.2020.05.002
- Perry, J. L. (2007). Democracy and the new public service. *American Review of Public Administration*, 37(1), 3–16. https://doi.org/10.1177/0275074006296091
- Petrescu, C., & Mihalache, F. (2020). Perceptions towards the quality of public services in Romania. Poor outcomes of public administration reforms? *Calitatea Vietii*, 31(3), 1–23. https://doi.org/10.46841/rcv.2020.03.04
- Prasetyo, F. & T. &. (2016). Good Corporate Governance Dan Privatisasi. *Jurnal Manajemen Dan Kewirausahaan*, 8(1), 1–9. http://www.petra.ac.id/~puslit/journals/dir.php?DepartmentID=MAN
- Prochazka, F., & Obermaier, M. (2021). Trust through Transparency? How Journalistic Reactions to Media-Critical User Comments Affect Quality Perceptions and Behavior Intentions. *Digital Journalism*, 0(0), 1–21. https://doi.org/10.1080/21670811.2021.2017316
- Rakhimova, N., McAslan, D., & Pijawka, D. (2022). Measuring child-friendly cities: developing and piloting an indicator assessment tool for sustainable neighborhood planning. *Journal of Urbanism*, *00*(00), 1–27. https://doi.org/10.1080/17549175.2022.2111589
- Rumbul, R. (2016). Developing transparency through digital means? Examining institutional responses to civic technology in Latin America. *EJournal of EDemocracy and Open Government*, 8(3), 12–31. https://doi.org/10.29379/jedem.v8i3.439
- Ruspina, D. O. (2013). Pengaruh Kinerja Aparatur Pemerintah Daerah, Pengelolaan Jurnal Trias Politika (JTP) is licensed under a Lisensi Creative Commons Atribusi 4.0 Internasional 202

e-ISSN: 2597-7423 p-ISSN: 2597-7431

- Keuangan Daerah, Sistem Pengendalian Internal Pemerintah Terhadap Penerapan Good Governance (Studi empiris pada Pemerintah Kota Padang). *Jurnal Akuntansi*, *September*, 1–27.
- Sehl, A. (2020). Public service media in a digital media environment: Performance from an audience perspective. *Media and Communication*, 8(3), 359–372. https://doi.org/10.17645/mac.v8i3.3141
- Solihin, D. (2000). Anti Corruption and Good Governance. ... *Public Good Governance Bappenas, Jakarta Tidak* .... https://www.academia.edu/download/32254157/anti-corruption-and-good-governance-26839.pdf
- Sugiono, S. (2020). *Industri Konten Digital dalam Perspektif Society 5*. 0 Digital Content *Industry in Society 5*. 0 Perspective. 22(2), 175–191.
- Suksi, M. (2021). Administrative due process when using automated decision-making in public administration: some notes from a Finnish perspective. *Artificial Intelligence and Law*, 29(1), 87–110. https://doi.org/10.1007/s10506-020-09269-x
- Susila Wibawa, K. C. (2019). Urgensi Keterbukaan Informasi dalam Pelayanan Publik sebagai Upaya Mewujudkan Tata Kelola Pemerintahan yang Baik. *Administrative Law and Governance Journal*, 2(2), 218–234. https://doi.org/10.14710/alj.v2i2.218-234
- Tyali, S. M. (2017). Public perceptions of the media as a political actor in South Africa: Regarding the Mail & Guardian. *Journal of African Media Studies*, 9(3), 547–562. https://doi.org/10.1386/jams.9.3.547\_1
- Vinet, L., & Zhedanov, A. (2011). A "missing" family of classical orthogonal polynomials. *Journal of Physics A: Mathematical and Theoretical*, 44(8), 59–70. https://doi.org/10.1088/1751-8113/44/8/085201
- Winter, J. S., & Davidson, E. (2019). Governance of artificial intelligence and personal health information. *Digital Policy, Regulation and Governance*, 21(3), 280–290. https://doi.org/10.1108/DPRG-08-2018-0048
- Wiyono, Purnomo, E. P., & Lestari, L. (2023). Culture of Corruption in the Smart Service System of Global Governance. *Chinese Public Administration Review*, 1 –11. https://doi.org/10.1177/15396754231185320
- Wiyono, W., Qodir, Z., & Lestari, L. (2023). Online Media Trends on Political Party Sentiment Ahead of the 2024 Election in Indonesia. *Journal of Governance*, 8(1), 76–100. https://doi.org/10.31506/jog.v8i1.17880
- Yasa, A., Suswanta, S., Rafi, M., Rahmanto, F., Setiawan, D., & Iqbal Fadhlurrohman, M. (2021). Penguatan Reformasi Birokrasi Menuju Era Society 5.0 di Indonesia. *Nakhoda: Jurnal Ilmu Pemerintahan*, 20(1), 27–42. https://doi.org/10.35967/njip.v20i1.139





p-ISSN: 2597-7431

Zainol, Z., Nohuddin, P. N. E., Lee, A. S. H., Ibrahim, N. F., Yee, L. H., & Majid, K. A. (2021). Analysing political candidates' popularity on social media using POPularity MONitoring (POPMON). *SEARCH Journal of Media and Communication Research*, 2021(Special Issue), 39–55. https://www.scopus.com/inward/record.uri?eid=2-s2.0-85137049186&partnerID=40&md5=47652ef6517bf1f7a81d6736f7fca1c5